802.11 Basic Concepts and Mechanisms for Network Building Management System

Aseil Nadhum Kadhum Aseel Nadhum Kadhum

College of Imam AL Kadhim (AS) Islamic Sciences, Babylon Branch

Easeel18@yahoo.com

Abstract

This research aims at providing the reader with a demonstration of the very standards for wireless networks. We all know IEEE 802.11 and types of scale but what are the differences between the technical and privileges diverse flavors? What is meant by "technically" that level as ten times faster than the level p? Not only cover the creation of this research on the IEEE 802.11 wireless networking standards the most comprehensive, but also pave the modern standard for broadband wireless IEEE 802.11 (Wi-Fi). This paper presents also a trade-off between different technology standards in terms of the extent of coverage, the possibility of expanding the service feature in order to help accommodate the fundamental disparity between these term IEEE 802.11 (LAN RF) family of standards for networks difference between IEEE 802.11 base modifications (a/b/g, etc.) in the coding techniques, frequency range and change for the best made the original style of approach to the IEEE 802.11 standard layout (Wi-Fi) is intended to be a solution with large cells rapid foreign networks, while Wi-Fi standard plans (802.11) is intended to be a solution for networks operating within the buildings based on the few cells.

Key words: IEEE 802.11, WLAN, LAN, CSMA/CD, Ethernet

الخلاصة

يهدف هذا البحث إلى تزويد القارئ ببرهان لغاية المقاييس الخاصة بالشبكات اللاسلكية. جميعنا يعرف مقياس 1821 802.11 وأنواعه لكن ما هي الاختلافات والامتيازات النقنية بين نكهاته المتنوعة ؟ ما المراد "تقنياً" بأن المستوى س أسرع عشر مراتٍ من المستوى ع؟ لا يقتصر محتوى هذا البحث على مقاييس الشبكات اللاسلكية الالاسلكية الالاسلكية السريعة 1802.11 (Wi-Fi بين هذه البحث أيضاً مفاضلة تقنيةً بين المقاييس بالمعيار الحديثة للشبكات اللاسلكية السريعة المساعدة على استيعاب التقاوت الأساسي بين هذه المعايير يمثل المختلفة من حيث مدى التغطية، إمكان توسيع ميزة الخدمة بغية المساعدة على استيعاب التقاوت الأساسي بين هذه المعايير يمثل المصطلح (Wireless LAN) عائلةً من المعايير للشبكات اللاسلكية يكمن الاختلاف بين تعديلات قاعدة القالى الناقل لقد تم 802.11 (Wireless LAN) ليكون حلاً للشبكات الخارجية السريعة ذات الخلايا الواسعة ، في حين خطط المعيار تخطيط المعيار وWi-Fi العاملة ضمن المباني بالاعتماد على الخلايا القليلة.

الكلمات المفتاحية: LAN , IEEE 802.11 , WLAN, CSMA/CD ، اثرنت, LAN شبكة

1- Introduction

802.11 Wireless LAN networks are becoming more widespread in the net work operations of was distributed in the parent because they are simple to be built and easy to use. From the users point of view .Ironically shared a network and architecture 802.11 can be anything that but simple, the challenges are much more complicated than those in the medium wired Ethernet a network Regulated connection. This research will include the data transmission technique over the air waves, and the process of transmission. The topology and the elements of the wireless network in an effort to help the reader understand these challenges.

2- Wireless versus Wired

Most present business arrangement depend on wired LANs for everyday operation inside the workplace . Nonetheless, specialists are turning out to be more portable and need to keep up access to their business LAN assets from area other than their work areas . Along these lines, it is choice designed to depend on wired associations .

Regardless of the rapid and intense security the wired LANs give. It has ruins, and for some , these inadequacies may exceed any advantage in speed or security. Wired systems contain one of innovations greatest developing issues, wires :individuals are battling with such a variety of wires and power lines nowadays that some are hesitant to include any more . Different issues harassing the wired system are ,trouble adapting to development. In case you need to add another PC to your system you need to run another link from your switch to your PC . This as you can picture can be a genuine agony .Also supplanting flawed wiring can be to a great degree difficult to do .If you have your links going through the dividers discovering, evacuating and supplanting a broken link can be tedious and costly. Then again, WLANs utilize radio frequencies (RF) rather than links in the physical layer and MAC sub-layer from information connection layer. In contrast with link, RF have the accompanying attributes :

RF doesn't have limits. For example, the felling points of a wire at a sheath the absence from this a limit permits information outlines going through the RF media to be attainable to anybody that can get the RF signals.

- RF is unprotected of leaving signs, while link is in a protecting sheath .Radios working freely in the same geographic region of a link. However, utilizing the same or a comparative RF ability meddle for each other .
- RF transportation is liable for similar difficulties characteristic in any wave-based innovation, for example, purchaser radio. Eventually you may lose. the science all with each other. Wired LANs have links that are from a fitting length to keep up flag quality.
- RF groups are directed diversely in differentiations. The utilization of WLANs is liable for extra directions and group of measures which are not connected into wired LANs.

Notwithstanding the adaptability that WLANs offer. Another essential advantage is decreased expenses .For instance, with a remote foundation as, reserve funds are acknowledged while moving a man inside a building, rearranging a lab ,or moving to transitory area or venture locales

Despite the fact that harder to quantify, WLANs can bring about better profitability and more casual representatives, prompting into top results for clients while expanded benefits

10010 101 ((11000 (01000 (11000							
Charactenstic	802.11 wireless LAN	802.3 Ethernet LANs					
Physical Layer	Radio Frequency (RF)	Cable					
Media access	Collision Avoidance	Collision Detection					
Availability	Anyone with a radio NIC	Cable connection required					
	in rang of an access point						
Signal interference	Yes	Inconsequential					
Regulation	Additional regulation	IEEE standard dictates					

Table 1.1 wireless versus wired

3- Overview of wireless LAN (WLAN) topologies

IEEE 802.11,as well alluded into as remote devotion (Wi-Fi) ,is the level for giving neighborhood (LAN) interchanges utilizing radio frequencies (RF). 802.11 systems are adaptable through outline .the user have the choice of conveying three sorts from WLAN topologies:

- Independent basic service sets (IBSSs)
- Basic service sets (BSSs)
- Extended service sets (ESSs)

3.1 IBSS

An IBSS comprises from a gathering of 802.11 station discussing specifically for together. An IBSS is likewise alluded for as a specially appointed system since it is basically a basic distributed WLAN .Figure 1.1 shows how does it work two station furnished with 801.11 system interface cards (NICs) can frame an IBSS and discuss .straightforwardly for each other

IBSS - Independent Basic Service Set

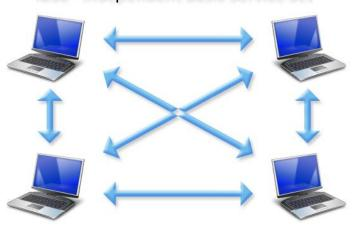


Figure 1.1 IBSS WLAN

An ad hoc or again autonomous essential administration set (IBSS) system is made when singular customer gadgets frame an independent system without the utilization of a get to point .these systems don't include any pre-arranging or site review, so they are generally little and just keep going sufficiently long for the correspondence of whatever data should be shared.

3.2 BSS

A BSS is a collection of 802.11 station speaking for each other. A BSS request a specific station also known as a get to point (AP) the AP is the essential issue of interchanges for commonalty station in a BSS. The customer terminal does not impart straightforwardly other customer station actually when someone Speaks with the AP, the AP for wards casings to target plants. The AP may become furnished With transmitter port that interfaces broadcast satellite service system wired (at instance, And Ethernet transmission). In light of this essential requirement, Figure 1.2 shows the average frame BSS.

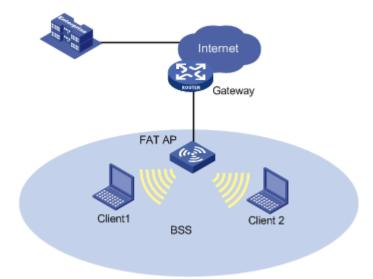


Figure 1.2 BSS WLAN

3.3 ESS WLAN

Numerous framework BSSs can be associated by means of their can uplink fax transmissions to a satellite interfaces. In the realm of 802.11, Associate interface transmission satellite broadcasting service is associated to the framework of the publication (DS). BSSs collection are interconnected through the DS to know ESS. Figure 1-3 demonstrates a pragmatic usage of the ESS. Connect up to DS does not apply to the need to be wired through the Association. In particular, the possibility of 802.11 leaves this regard to be a remote control. For the greater part, DS transmitters are Telecommunication the Ethernet.

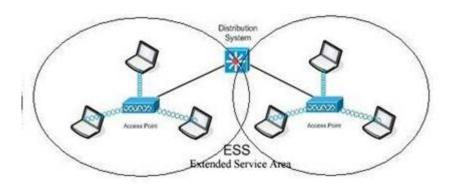


Figure 1.3 ESS WLAN

4 -How does wireless LAN work?

remote LANs augment the 802.3 Ethernet LAN frameworks to give 802.11 extra availability choices. Notwithstanding ,extra parts and conventions are utilized to finish remote associations. In a 802.3 Ethernet LAN ,every customer has a link that associates the customer NIC to a switch , a switch , or a center point .the association is represented in figure 1.4 the PC arrange interface card and sends once on the link by changing the voltage on the wire from +5 volts to - 5 volts in a prearranged rhythm.

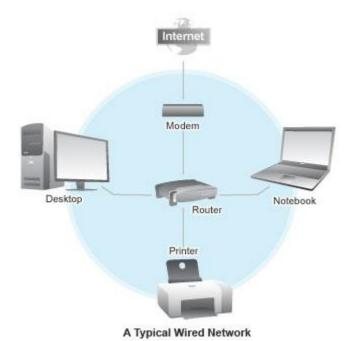



Figure 1.4 wired network components

In a remote LAN ,every customer utilizes a remote connector to access the system through a remote gadget, for example, a remote switch or get to point as appeared in figure 1.5 .The remote connector in the customer correspondence with the remote switch or get to point utilizing RF signals. When associated with the system ,remote customer can get to the network assets pretty much as of they were wired to the system .



Components and Structure of a WLAN

Identify and describe various wireless LAN components.

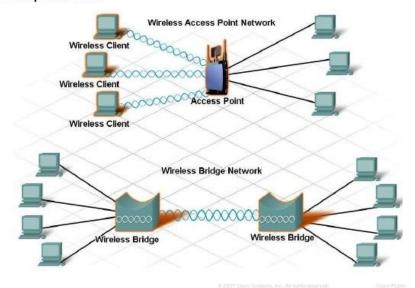


Figure 1.5 WLAN components

5-802.11 Medium Access Mechanisms

Wired Ethernet can detect an impact In the medium term. Two refer to the situation in the meantime to increase the level of signs on the cable, demonstrating to the transmitting station that a crash has happened 802.11 remote station does not have this capacity.

The 802.11 get to system must bend over backward to maintain a strategic distance from crashes by and large .

Ethernet advanced technologies , "utilizes CSMA/CD (impact identification) as accordingly the medium" get to instrument for 802.3-based Ethernet arrange . 802.11-based WLAs utilize a comparative instrument known as transporter which sense different access with crash evasion (CSMA/CA). CSMA/CA is a hear before talk (HBT) system . The transport station detects the middle for a bearer knowledge and holds up until the transporter channel is accessible before transport.

The 802.11 get to the system must bend over backward to maintain a strategic distance from crashes by and large .

"Ethernet techniques of, "utilizes CSMA/CD (impact identification) as the medium" get to instrument for 802.3 based on the Ethernet arrange . 802.11-based WLAs utilize a comparative instrument known as transporter sense different access with crash evasion (CSMA/CA). CSMA/CA is a listen before talk (LBT) system . The transmitting station detects the medium for a bearer flag and holds up Until the transmission channel can be accessed before referral.

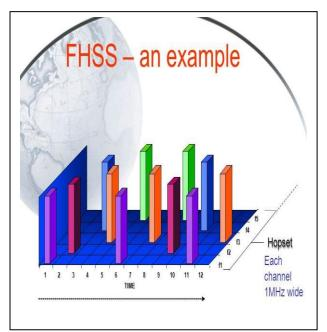
The original 802.11 standard defined two WLAN PHY methods:

- 2.4 GHz frequency hopping spread spectrum (FHSS)
- 2.4 GHz direct sequence spread spectrum (DSSS)
- Orthogonal Frequency Division Multiplexing (OFDM)

The noted, both of these works at 2.4 GHz, which is an unlicensed range where the Federal Communication Commission FCC allotted 82 MHz of range in the U.S for the Industrial, Scientific, and Medical (ISM) band.

6.1 Frequency hopping spread spectrum (FHSS)

FHSS thoughtfulness WLANs bolster 1 Mbps and 2 Mbps information rats. As the denotation Suggests, a FHSS Changes Widgets or "bounces" frequencies with a foreordained jumping design and a specified percentage ,as delineated in fig 1-6 FHSS gadgets split the accessible range into 79 non covering Rang channels (for North America and the bulk of Europe) on the 2.402 to 2.480 GHz repetition. Each channel 79 is 1 MHz wide, Even FHSS wireless LAN network utilization rate moderately fast image of 1 MHz and bounce between channels 79 in rodents slowly much more . Overall, the modus operandi of FHSS is that it transmits information using the transfer of a few repeat space ,then jumps to etc little recurrence bearer Space conveys information ,than To repeat the last.et cetera .More particularly ,recurrence bouncing spread range transmits information utilizing a particular recurrence for a set timeframe ,They know the time to stay .When the time runs out commitment, the frame is changed to repeat the last and begin to move on that a repeat of the length of time commitment .Each time it is achieving survival time, change the frame to repeat last and maintains transfer.



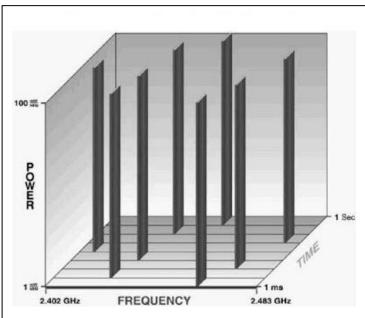
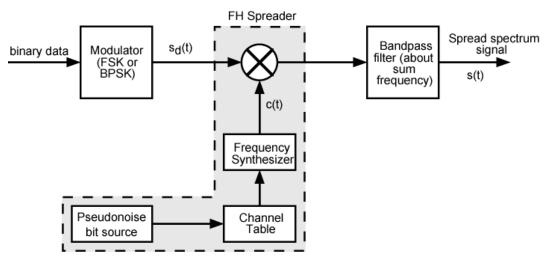
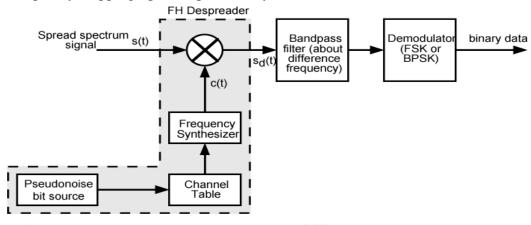


Figure 1.6 FHSS Example

* Frequency Hopping Spread Spectrum System (Transmitter)

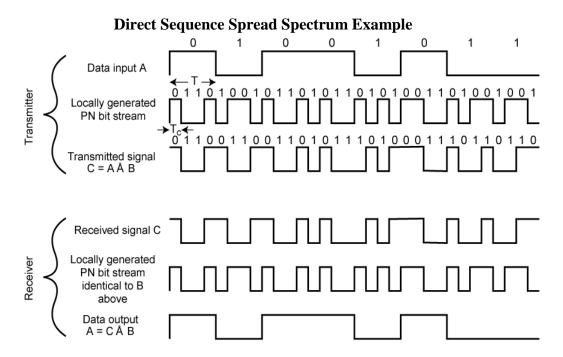


* Frequency Hopping Spread Spectrum System (Receiver)



6.2 GHz direct sequence spread spectrum (DSSS)

DSSS The other is the physical layer to get the details 802.11. As it characterized in the level of 1997 802.11 standard ,DSSS underpins information rates of 1 and 2 Mbps .In 1999.the he confirmed 802.11 Working Group 802.11b measure to enhance the information rate of 5.5 and 11 Mbps. And DSSS physical layer standard 802.11b ideal with 802.11 DSSS existing wireless networks. PLCP standard 802.11b DSSS is the same 802.11 DSSS, and a short introduction to the breadth and optional short-Prime .Because 802.11 is an unlimited with enormous potential RF disability, it must be intended to be sufficiently strong that information defilement could be minimized. With a specific end goal to accomplish this ,every piece of information is encoded and transmitted as numerous bits of information .The assignment of including extra ,excess data to the information is known as handling increase .these days of information pressure, it appears to be weird that we would utilize an innovation that adds information to our transmission, however by doing as such the correspondence is more impervious to information defilement. The framework changes over the bit of information into a progression bits of which are alluded In the form of strips .To make the chips, The implementation of a logical XOR operation on information bit and a settled longitude bit succession pseudoarbitrary number (PN) CODE. Utilizing a taking after chip groupings:



Twofold information 1 = 10110111000

Twofold information 0 = 01001000111

This arrangement of Then spreads chips over a more extensive recurrence area .however 1 bit of information may require just 2 MHz of recurrence area ,Require chips 22 MHz of recurrence bearer. The way toward changing over a solitary information bit into a succession of bits famous Chips is often called the "spread" or "chipping" Getting apostates the radio card, or "de-spread", and chip assembly back to a little bit of information solitary . When the change information for more than several chips and a portion of chips is not got legitimate ,the radio will at present have the capacity to translate the information by taking a gander In chips were gotten

appropriately .When Parker law is used ,upwards of 9 of 11 chips can be debased ,After the radio card acceptance will at present have the capacity to decipher grouping and change over them once more into a solitary information bit. This chipping procedure likewise makes the correspondence more averse to be influenced by between image impedance (ISI) since it utilizes more transfer speed

DSSS WLANs utilize a 22 MHz channel, which permits numerous WLANs to work in a similar scope territory .In North America and a large portion of Europe ,the utilization of 22 MHz channel takes into consideration three non covering diverts in .2.4 to 2.483 GHz run. Fig 1-7 demonstrates these channel

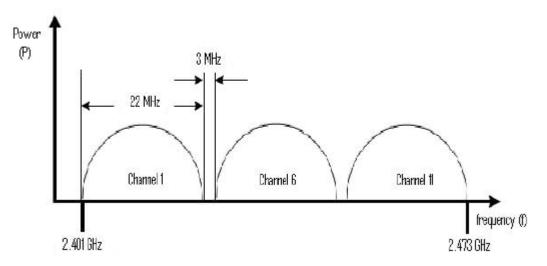


Figure 1.7 DSSS non overlapping channels

Once the information has been encoded using a cutting technique ,Transmitter need to adjust the science to make the transfer of science contain .Differential dual-chip phase shift keying (DBPSK) uses a two stage, one who speaks for the chip 0 and another who speaks of. To give speedier Productivity, differential quadrilateral phase shift keying (DQPSK) uses four phase shifts, Allowing each of the four stages of a move to achieve a balance between the two chips (00, 10, 11) rather than only one chip ,multiplying Double faster Table 1.2 demonstrates a synopsis of the information Coding and modify the methods utilized by 802.11 and 802.11b. 7

Table 1.2 802.11 and 802.11b Encoding and Modulation Overview

Standard	Data Rate	Encoding	Chip	Bits	Modulation
	(Mbps)		Length	Encoded	
802.11	1	Barker Coding	11	1	DBPSK
802.11	2	Barker Coding	11	1	DQPSK
802.11b	5.5	CCK Coding	8	4	DQPSK
802.11b	11	CKK Coding	8	8	DQPSK

6.3 Orthogonal Frequency Division Multiplexing (OFDM)

Recurrence Division Multiplexing (OFDM) is a prominent amongst the most famous correspondence advancements ,and it is utilized as a part of both wired and remote correspondence .As a major aspect of 802.11 advances ,OFDM is indicated in the 802.11a and 802.11g alteration It can be moved in rates of up to 54 Mbps. OFDM is not the spread of range innovation .despite the fact that it has comparable properties to spread range, for example, Low power transmission and use of more bandwidth than is required for the transfer of information . Because of these similarities, OFDM is regularly alluded that spread range innovation despite the fact that in fact that reference is erroneous .OFDM really transmits crosswise over 52 particular ,nearly and unequivocally divided frequencies ,frequently alluded to as subcarriers ,as showed in Figure 1-8.

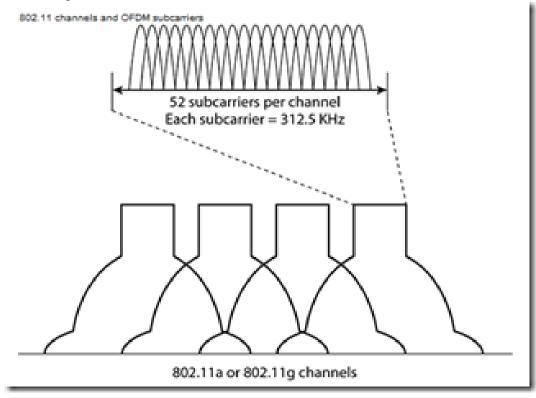


Figure 1.8 802.11 Channel and OFDM subcarriers

7- Conclusions

Business worldwide has changed from wired to remote with a specific end goal to spare cash and increment workers efficiency. The above part made a correlation amongst wired and remote system to concentrate on the benefits of remote contrasted with wired. It likewise examines the 802.11 WLAN (WI-FI) essential ideas presenting the WLAN topologies ,medium get to instrument, physical layer advances ,and the IEEE Standards. At the end of the pursuit we had a sneak review about the nature of administration for the remote system

Reference

802.11 Wireless LAN fundamentals by pejman Roshan, Jonathan Leary 2011

A. Duda, "Understanding the Performance of 802.11 Networks," Personal, Indoor and Mobile Radio COMMunications, 2008. PIMRC 2008. IEEE 19 th International Symposium on, References Cited: pp: 1-6, 14 September 2008.

Designing and Deploying 802.11n Wireless Networks Jim Geier Copyright © 2010 Cisco Systems, Inc. Published by :Cisco Press 800 East 96th Street Indianapolis, IN 46240 USA.

Exinda user manual by Exinda inc. second edition. 1990

Graduation project from 2007 on building a WIFI network ,IUL Library

Niranjan, M., Fallsid, F,,(1990) "Neural networks and radial basis functions in classifying static speech patterns, "Computer Speech and Language, vol.4,pp.275-289.

Shaykin,"Neural Network," second edition, 1999.

Sanner, R.M., Slotine, J.-J. E., (1994)" Gaussian networks for direct adaptive control," IEEE Trans .On Neural Networks, vol. 3, no.6, pp.837-863.

Tou, J. T. Gonzalez, R. C. (1974) Pattern Recognition. Reading, MA: Addison-Wesley.

Wireless security guide by Cisco security design ,San Jose ,CA 1975